



2020 Health and Recovery General Obligation Bond First Issuance April 26, 2021









First Issuance – Presentation Agenda

- Bond Summary
- Recreation and Parks
- Homelessness and Supportive Housing
- Public Health
- Public Works
- Questions



2020 Health and Recovery Bond Summary

Total Bond Program is \$487.5 million

- \$207 million for facilities that provide treatment and supportive housing for the homeless/mentally ill (Homelessness and Supportive Housing/Public Health)
- \$239 million for parks and recreation facilities (Recreation and Parks)
- \$41.5 million for curb ramps, street resurfacing, street structures and pedestrian right of way (Public Works)
- First Bond Issuance is \$425 million
- DPH, (\$60 million,) HSH, (\$147 million,) and DPW, (\$41.5 million,) are requesting their respective full voter approved program budget in the first issuance.
- Rec Park is requesting \$176.5 million or 74% of its bond authority.
 - \$7.18 million budgeted for bond issuance costs within Rec Park authority to be split amongst all departments.

First Sale Request: \$176.5 M

\$101 M for Neighborhood Parks, \$54 M for Recovery Parks, \$14.32 for Citywide Parks and Programs, \$7.18 M for Admin. Costs (Split with other Depts.)

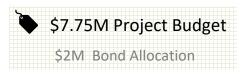
Parks & C	Open Sp	bace: \$239M		
NEIGHBORHOOD PARKS	101	PROGRAMS	136	
Buchanan Street Mall	2	Citywide Parks	18	10/
Gene Friend Rec Center	30	Recovery Parks (Priorities include Crocker Amazon, Buena Vista, Jackson, Richmond Senior Park, South Sunset & Portsmouth Square)	86	16% Not yet Allocated 11% Allocated outside Equity
Herz Playground/ Sunnydale HOPE SF	10	Sustainability	14	Zones 72%
India Basin	29	Playgrounds	9	Allocate d to
Japantown Peace Plaza	25	Community Opportunity Fund	6	Equity Zones
Contingency – Projects	5	Trails	1	
		Community Gardens	0.6	
ADMINISTRATION	2	Contingency - Programs	1.4	



Projects located in Equity Zones

Project Highlights: Buchanan Street Mall





- New playground
- Site furnishings
- Adult exercise equipment area
- Improved pedestrian circulation & memory walk
- New elevated stage area for events

- ✓ Environmental review complete
- ✓ Construction documents underway

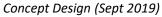


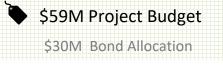
Project Highlights: Gene Friend Rec Center











- Full demolition of the existing facilities for curb-to-curb renovation
- New gym building with two indoor courts and outdoor terrace
- New outdoor courts
- New playground and amenities

- ✓ Environmental review complete
- ✓ RFP for project delivery scheduled for later this year



Project Highlights: Rec Center at Herz Playground



\$20M Project Budget \$10M Bond Allocation \$10M HOPE SF

7

- A new ~11,000 sq ft gym with indoor basketball court
- Outdoor improvements
- Partnership with HOPE SF for the Sunnydale Hub
- An additional \$5M to be sought through grant funding.


STATUS

Concept Design

- ✓ Environmental review complete
- Construction documents underway



Project Highlights: India Basin Phase II (900 Innes Improvements)



\$44.9 M Project Budget (900 Innes Phase II Only) \$29M Bond Allocation



- Create new park at former industrial waterfront
- Sea level rise and shore enhancements
- Restoration of the historic Shipwright's Cottage
- New food pavilion building

٠

- Seating terraces and circulation pathways connecting the adjacent parks
- Total India Basin project \$139 million which ٠ includes remediation, 900 Innes, Shoreline Park, and the Equitable Development Plan

- Environmental review complete \checkmark
- Construction documents underway
- Phase | Remediation to commence in May 2021



Project Highlights: Japantown Peace Plaza



Concept Design



- New decorative plaza
- Furnishings, lighting
- Paving for circulation
- Seating terraces
- Water feature
- Retain and highlight historic-cultural elements

- ✓ Environmental review complete
- ✓ Construction documents underway







Program Highlights: Recovery Parks

Portsmouth Square



Image from Community Meeting 5 (May 2018)

🔖 \$54 M bond

Curb-to-curb renovation:

- Improvement of all existing park features including plaza and landscaping
- New clubhouse
- New children's play area
- Removal of pedestrian bridge across Kearney St

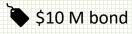
STATUS

Environmental review underway





Image from Civic Design Review (Oct 2020)



- Reconfigure existing use into a coherent/functional use
- Refine site circulation
- Create flexible open spaces
- Improve children's play area, courts and community garden
- Renovate historic clubhouse
- Add dog run

STATUS

Environmental review underway



Program Highlights: Other Programs

Trails

Sustainability



Rendering of Twin Peaks Promenade



Playgrounds



Miraloma Playground

Rendering of South Ocean Beach Coastal Trail

Community Opportunity Fund

Citywide Parks





COF project at Duboce Park



Golden Gate Park





Lake Merced

Project and Program Schedules

		202	0		2021			202	2		2023			2024	Ļ		2025	5		2026			2027	,
	Q1	02	Q3 Q4	Q1	Q2 Q3	Q4	Q1	Q2	Q3 Q4	Q1	02 03	Q4	Q1	02 0	13 Q4	Q1	Q2 (13 Q4	Q1	Q2 Q	3 Q4	Q1	Q2 (33 Q4
NAMED PARKS																								
Buchanan Street Mall																								
Gene Friend Rec Center																L								
Herz Playground Rec Center																								
India Basin Parks																								
Japantown Peace Plaza																								
RECOVERY PARKS																								
Buena Vista Park																								
Crocker Amazon Fields																								
GGP Senior Park																								
Jackson Playground																								
Portsmouth Square																								
South Sunset Playground																								
CITYWIDE PARKS																								
Golden Gate Park																								
John McLaren Park																								
Lake Merced																								
SUSTAINABILITY																								
Ocean Beach																								
Urban Forestry																								
Water Conservation																								
PLAYGROUNDS																								
Playground 1																								
Playground 2																								
Playground 3																								
COMMUNITY OPPORT	UNI	TY FU	ND																					
Award 1																								
Award 2																								
Award 3																								
TRAILS																								
Twin Peaks																								
COMMUNITY GARDEN	s																							
Garden 1																								
Garden 2																								





Homelessness and Supportive Housing

13

Bond proceeds will be used to stabilize, acquire, construct, expand, and/or improve Permanent Supportive Housing units and shelters. The estimated budget for this bond component is \$147 million and based on current estimates those funds would support capital costs approximately 250 Permanent Supportive Housing beds and 75 shelter beds.

Homelessness and Supportive Housing*					
888 Post – Transition Age Youth Navigation Center	\$29.1 million				
Housing Acquisition	\$116.6 million				
Program Delivery	\$1 million				
Controller Audits	\$0.3 million				
Total: Homelessness and Supportive Housing	\$147.0 million				

* Project fund allocations shown include bond issuance and oversight costs.



Homelessness and Supportive Housing

Preliminary Program Updates:

888 Post – Transition Age Youth Navigation Center: Subject to the availability of funds, the Department intends to exercise its option to purchase 888 Post by the end of July 2021, with a target acquisition date of August 31, 2021. This timeline includes passing an authorizing resolution through the Board of Supervisors plus a 30-day closing period.

Housing Acquisition: While many factors could impact this schedule, the Department projects using all funding for housing acquisition by a target date of December 2023. This initial date assumes all bond funds are available with sufficient lead time.



Public Health

15

With the issuance of Health & Recovery Bond funds DPH is proposing to invest in important facility acquisitions, renovations, and expansion across the continuum of care – from renovating and expanding Psychiatric Emergency Services (PES) at ZSFG to better serve clients in crisis to acquiring buildings to provide placements for much needed treatment and long-term care support.

DPH Allocation*	
Behavioral Health Acquisitions & Rehabilitation	\$43.5 million
Psychiatric Emergency Services (PES) Renovation & Expansion at ZSFG	\$11.4 million
Planning, Program and Project Management	\$5 million
Controller Audits	\$0.1 million
Total: Public Health	\$60.0 million

* Project fund allocations shown include bond issuance and oversight costs.



Public Health

16

Behavioral Health Acquisitions & Rehabilitation DPH will utilize bond funds to acquire and rehabilitate buildings to provide priority bed placements for critical behavioral health services, such as board and care and other residential care, locked acute and sub-acute treatment facilities, psychiatric skilled nursing facilities, residential treatment facilities, or residential stepdown facilities. Buildings may also serve as locations for access and delivery of necessary outpatient or patient access and engagement services.

Psychiatric Emergency Services (PES) Renovation & Expansion at ZSFG Since the current Psychiatry Emergency Service (PES) facility opened in 1987, PES patient volume has increased by approximately 50%. The PES environment is now woefully inadequate to provide patients an appropriately respectful amount of personal space, and to allow PES staff to use best practices to maintain a safe treatment setting for patients and staff.

Preliminary Program Schedules										
Program	Planning/ Programming	Bid/Award	Acquisition/ Rehabilitation							
Behavioral Health Acquisitions & Rehabilitation	In progress – 12/2021		01/2022 – 01/2023							
Psychiatric Emergency Services (PES) Renovation & Expansion at ZSFG	100% DD (current) – 9/17/2021. Permit 8/2022.	12/2021 – 3/2022	10/22 – 5/2024							



Public Works

17

The Department of Public Works (DPW) will invest \$31.5 million for street resurfacing; \$5 million for the design, construction, and maintenance of ADAcompliant accessible curb ramps; and \$5 million for the repair and maintenance of street structures.

Right-of-Way Repair*	
Street Resurfacing	\$31.4 million
Curb Ramps	\$5.0 million
Street Structures and Plazas	\$5.0 million
Controller Audits	\$0.1 million
Total: Right-of-Way Repair	\$41.5 million

* Project fund allocations shown include bond issuance and oversight costs.



Public Works

18

Street Resurfacing Bond funding will repair and resurface approximately 300 blocks

Curb Ramps \$5 million will fund construction of approximately 121 curb ramps

Street Structures and Plazas \$5 million will fund repairing, replacing, or maintaining approximately 20 structures and 2 plazas

Preliminary Program Schedules									
Program Planning/Programming Bid/Award Acquisition/Rehabilita									
Street Resurfacing	In progress – 12/2021	06/2021 – 3/2022	07/2021 – 7/2024						
Curb Ramps	06/2021 – 1/2023	N/A	07/2021 – 07/2023						
Street Structures and Plazas	In progress – 06/2022	07/2021 – 12/2022	09/2021 - 06/2024						





onesanfrancisco.org

There's only one San Francisco. Let's take care of it.

Thank you and Questions

April 26, 2021