FY 2024-25 & FY 2025-26 Capital Budget **GF Dept Requests**

Office of Resilience and Capital Planning | March 18, 2024

CPC AGENDA General Fund Dept Capital Budget

> Discussion Item: FY25 & 26 GF Dept Capital Budget Requests

- Public Health
- Homelessness and Supportive Housing
- Public Works
- Recreation and Parks



CAPITAL BUDGET GF Requests – Public Health (1/4)

Capital Outlook: Address renewal needs across the system while preparing for 2024 Public Health G.O. Bond

\$ in millions, excludes non-General Fund sources	FY25	FY26
Total GF Request	185.3	39.3

Key Laguna Honda Hospital Projects

\$ in millions, excludes non-General Fund sources		Prior App	ropriation	Requ	ested
Project Name	Туре	FY24	FY25	FY25	FY26
Emergency Power	Enhancement	-	-	4.5	-
Non-Structural Performance - Emergency Sewage Containment	Enhancement	1	1	1.0	4.6
Kitchen Floor Replacement	Renewal	-	-	8.5	-
Stationary X-Ray Replacement	Renewal	-	-	1.5	1
Water Tank Replacement (Ongoing)	Renewal	-	-	1.5	-
Water Tank Replacement (Future)	Renewal	-	-	0.7	7.0



CAPITAL BUDGET GF Requests – Public Health (2/4)

Key Zuckerberg SF General Hospital Projects

\$ in millions, excludes non-General Fund sources		Prior Appropriation		Requested	
Project Name	Туре	FY24	FY25	FY25	FY26
ZSFG Psychiatric Emergency Services Expansion	Enhancement	1	1	9.0	1
Clinical Lab Automated Track Replacement	Renewal	-	1	7.0	1
Non-Structural Performance Compliance	Renewal	-	1	2.5	1
Chiller/Cooling Tower	Renewal	-	1	10.0	-



CAPITAL BUDGET GF Requests – Public Health (3/4)

Needs far exceed what can be funded in annual capital budgets. DPH has prioritized:

- Projects critical to keeping hospitals in regulatory compliance
- Operationally critical projects that have been started, but now require additional funding to be completed











CAPITAL BUDGET GF Requests – Public Health (4/4)

Project Urgency

Non-Structural Performance Compliance – LHH Sewage Containment	State regulations require that LHH be able to contain sewage for 72 hours in the event of an emergency by 2028. Failure to build this capacity will put hospital in noncompliance
Non-Structural Performance Compliance – ZSFG Building 2	State regulations require the complete bracing of non-structural equipment in Building 2, which houses ZSFG's Central Utility Plant. If this is not completed by 2029, ZSFG will be out of compliance, and if this project is not funded urgently, the permit for this work may lapse, adding years to the project timeline, and jeopardizing the 2029 deadline.
LHH Emergency Power	LHH needs a back-up power source in the event of an emergency to restore power for enough time to allow occupants to evacuate safely. This project would extend emergency power to the full campus.
LHH Water Tanks	LHH's water is supplied via a redundant system of 2 water tanks which are old and corroding. If 1 tank fails, the hospital would rely on only 1 tank, which increases risk. Unreliability of the water tanks was flagged as a concern during recertification process.



Questions?

CAPITAL BUDGET GF Requests – Homelessness & Supportive Housing

Capital Outlook: Strengthening against seismic vulnerability at adult and family shelters.

\$ in millions	FY25	FY26
Total GF Funding	1.2	-

Key Projects

\$ in millions		ns Prior Appropriation		n Proposed Budget	
Project Name	Туре	FY24	FY25	FY25	FY26
525 5th Street Seismic Planning	Planning	-	-	1.2	-



CAPITAL BUDGET GF Requests – Homelessness & Supportive Housing

525 5th Street - New Adult Shelter

- HSH requests for \$1.2M in FY25 for pre-bond planning
- 525 5th Street is the largest adult shelter in Northern California and provides approximately 10% of the City's entire shelter bed capacity
- Assumes demolition of the existing shelter, currently rated as an SHR 4
- DPW completed a zoning study in April 2023 and has spent \$42K to date
- Bond budget:
 - Bond allocation: TBD
 - Total project cost: TBD





Questions?

CAPITAL BUDGET GF Requests – Public Works (1/7)

Capital Outlook: Ongoing capital programs, such as street resurfacing, curb ramps, and right-of-way programs remain a priority. Renewal needs at the Operations Yard are reaching critical levels.

\$ in millions, excludes non-General Fund sources	FY25	FY26
Total GF Request	151.2	172.1

Key Programs and Projects

\$ in millions, excludes non-General Fund sources		Prior App	ropriation	Requ	ested
Project Name	Туре	FY24	FY25	FY25	FY26
Street Resurfacing – General Fund Support	Streets	32.8	17.0	36.8	38.6
Curb Ramps Program	ADA	2.0	1.0	11.9	12.6
Street Tree Planting & Establishment	Enhancement	-	1	7.6	8.0
Hallidie Plaza Elevator	ADA	-	1	4.8	1
Sunset Blvd Recycled Water Irrigation	Enhancement	-	1	2.9	1.0
Operations Yard Improvements	Renewal	0.3	-	1.5	0.8
Community Renewal Projects	Renewal	-	-	0.4	0.4



CAPITAL BUDGET GF Requests – Public Works (2/7)

Other Key Ongoing Renewal Programs

\$ in millions, excludes non-General Fund sources		Prior Appropriation		Requested	
Project Name	Туре	FY24	FY25	FY25	FY26
Pothole Repair	ROW Renewal	1.5	1.5	3.2	3.3
Street Structure Inspection Program	ROW Renewal	0.5	0.5	2.5	2.6
Bridge Inspection and Repair Program	ROW Renewal	-	-	1.2	1.2
Plaza Inspection and Repair Program	ROW Renewal	0.1	0.2	0.6	0.6
Median Maintenance	ROW Renewal	0.1	0.1	0.3	0.3




CAPITAL BUDGET GF Requests – Public Works (3/7)

Street Tree Planting and Establishment

Program	FY 25	FY 26
Street Tree Planting and Establishment	7.6	8.0
Street Tree Planting and Establishment in Equity Priority Neighborhoods	0.6	0.6
Total (in millions)	8.2	8.6

- Street tree program would plant and establish 2,900 replacement trees
- Prioritize equity priority neighborhoods and areas with lower tree canopy coverage, in line with recent \$12M Inflation Reduction Act (IRA) Urban Forestry federal grant award.



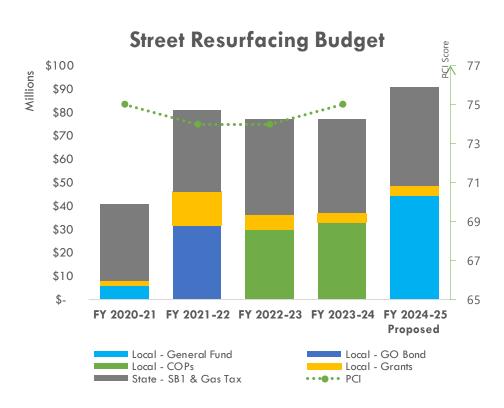
Public Works Tree Nursery



CAPITAL BUDGET GF Requests – Public Works (4/7)

Street Resurfacing & Reconstruction

- Goal: Maintain Pavement Condition Index (PCI) of 75
- Resurface at least 500 blocks per year in FY25 and FY26
- Funded with \$31.5M from 2020 Health and Recovery GO Bond in FY22
- Funded with Certificates of Participation (COPs) in FY23 (\$30.0M) and FY24 (\$32.8M)
- The Street Resurfacing program prioritizes streets by PCI score, multi-modal routes, geographic equity, inquiries, coordination and project readiness





CAPITAL BUDGET GF Requests – Public Works (5/7)

Curb Ramp Program and Street Structure Program

Program	FY 25	FY 26
Curb Ramp Program	11.9	12.6
Street Structure Inspection & Repair Program	2.5	2.6
Plaza Inspection and Repair Program	0.6	0.6
Total (in millions)	15.0	15.8

If proposal is fully funded, Curb Ramp Program could design and build 240 curb ramps per year





CAPITAL BUDGET GF Requests – Public Works (6/7)

Other Priority Projects

Project	FY 25	FY 26
Public Works Operations Yard HVAC system upgrade	3.5	-
4th Street Bridge Corrosion Repair	2.5	-
Innes Street Catchment Fence	0.5	-
Guerrero Plaza Ramps	-	0.5
Total (in millions)	6.5	0.5

- Corrosion repairs and much-needed maintenance to 4th Street Bridge, to ensure a safe and functional structure and major corridor
- Critical health & safety building improvement to Public Works
 Operations Yard







CAPITAL BUDGET GF Requests – Public Works (7/7)

Reductions and Reallocations

Project	FY 25 (in millions)
Reductions	
Sidewalk Improvements and Repair (SIRP)	(1.0)
Accelerated Sidewalk Abatement Program (ASAP)	(0.3)
Reduction Total	(1.3)
Reallocations	
PW Operations Yard HVAC system upgrade	(1.8)
PW Perimeter Fencing upgrade project	1.8
Reallocation Total	-

- Propose one-time reduction in FY25
- Reallocate general fund to other high priority capital programs and projects



Questions?

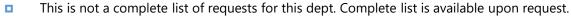
CAPITAL BUDGET GF Requests – Recreation & Parks (1/9)

Capital Outlook: Continue to address renewal needs across the portfolio while advancing 2020 G.O. Bond projects

\$ in millions, excludes non-General Fund sources	FY25	FY26
Total GF Request	122	15

Key Projects

\$ in millions, excludes non-General Fund sources		Prior Appropriation		Requested	
Project Name	Туре	FY24	FY25	FY25	FY26
Playing Fields & Turf Replacement	Renewal	3.2	3.2	3.2	3.1
Playgrounds, Courts, Fields	Renewal	2.0	2.0	2.2	2.2
General Facilities Maintenance & Renewal	Renewal	1.3	1.3	1.3	1.3
Gateways, Borders, Bollards, Fencing	Renewal	1.3	1.3	1.2	1.2
Camp Mather Maintenance & Renewal	Renewal	0.9	0.9	0.9	0.9
ADA Compliance Budget	ADA	0.8	0.8	0.8	0.8
Palace of Fine Arts Roof & Sewer*	Renewal	-	-	15	_
Marina Seawall Work	Renewal	-	1	92	



^{*} Palace of Fine Arts FY24 Request was not approved as part of the budget.



CAPITAL BUDGET GF Requests – Recreation & Parks (2/9)

Playing Field & Turf Rehabilitations:

\$3.2M of FY25 General Fund





Pipeline:

Kimbell PG, Minnie Lovie Ward, Beach Chalet



CAPITAL BUDGET GF Requests – Recreation & Parks (3/9)


Court Resurfacing Project:

\$750K of FY25 General Fund









Court Resurfacing Pipeline:



CAPITAL BUDGET GF Requests – Recreation & Parks (4/9)

Playground Maintenance Projects:

\$950K of FY25 General Fund





Playground Maintenance Pipeline:

Presidio Wall, Aptos, Brooks, Upper Noe, Tenderloin Rec, Adam Rogers



CAPITAL BUDGET GF Requests – Recreation & Parks (5/9)

Irrigation Renewals:

\$500K of FY25 General Fund





Pipeline:

Stern Grove, Crocker Amazon, Lincoln Golf Course, Sites throughout GGP



CAPITAL BUDGET GF Requests – Recreation & Parks (6/9)

ADA Barrier Removal Projects:

\$800K of FY25 General Fund





Pipeline:

Jefferson, Botanical Garden, Mather, Botanical Garden Restroom



CAPITAL BUDGET GF Requests – Recreation & Parks (7/9)

Palace of Fine Arts Roof Repair and Sewer Project: \$15M of FY25 General Fund









CAPITAL BUDGET GF Requests – Recreation & Parks (8/9)

Palace of Fine Arts Roof Repair and Sewer Project:

\$15M of FY25 General Fund






CAPITAL BUDGET GF Requests – Recreation & Parks (9/9)

Marina Seawall Work Project:

\$92M of FY25 General Fund





Questions?